Trash Separation and Disposal

OPlease separate the trash and dispose of it on the correct day at the designated location by 8am, Recyclable Waste (Twice a month) Every day and Place them directly Wash the PET Bottles into the dedicated mesh insides lightly bag without placing (Soft drinks, condiments, with water. them in a trash bag. Look for this alcoholic drink containers) · Place them directly into the dedicated · Remove the caps and dispose of them separately. baskets according to the corresponding color. Separate the bottles • Wash the insides lightly with water. **Empty Bottles** colorless/transparent, brown, and others. **Empty Cans** · Place them directly into the Wash the (Beverage cans, canned goods) dedicated mesh bag without insides lightly · Puncture aerosol cans and gas placing them in a trash bag. with water. cylinders, before disposing of them with • Do not compress empty cans. the non-burnable trash. Tie with string before disposal. Remove any tape and dispose of it with burnable trash. Cardboard Remove any metal and dispose of it with non-burnable Wash the insides Cartons lightly with water. (Milk and juice cartons, etc.) Paper · If you have many, tie them with Containers/Wrapping string, or place them in a paper (Paper boxes, cups, bags, bag before disposal. wrapping paper) Plastic Lightly wash with water the insides of the containers Containers/Wrapping that contained food or other materials. If you





Newspapers, Leaflets, Magazines, Books

(Plastic bottles, cups, trays,

packs, etc.)











 Separate newspapers and leaflets from magazines and books. Tie them with string before disposal.

cannot remove everything from inside a container,

dispose of it with the burnable trash.

Old Clothes





Either tie them up with string, place them in the designated trash bag, or in a clear trash bag before disposal.

Use only the designated trash bag or a clear trash bag.

Burnable Trash (Twice a week) Every

day and



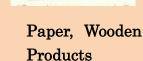


Waste



Carpet







Leather, Rubber



CDs/DVDs, CD/DVD Cases



Planters



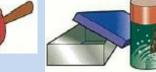
Plastic Tanks

- Remove water from food scraps.
- · Any long or large items must be cut to less than 1m long and tied together with string.

Non-Burnable Trash (Once a month) Every



Metallic Glasses, **Objects** Cups



Non Beverage Ceramics Cans



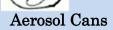
Bicycles





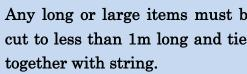


Any long or large items must be cut to less than 1m long and tied





day



| Sunday - | → □ | Burnable | → 可燃 |
|-------------------|-----|--------------|-------------|
| Monday | 月 | Non-Burnable | → 不燃 |
| Tuesday | 火 | Can | → 缶 |
| Wednesday - | 水 | Plastic | → プラ |
| Thursday — | 木 | Bottle | → びん |
| Friday | 金 | Pet Bottle | → ペット |
| Saturday | ± | Paper | → 紙 |